
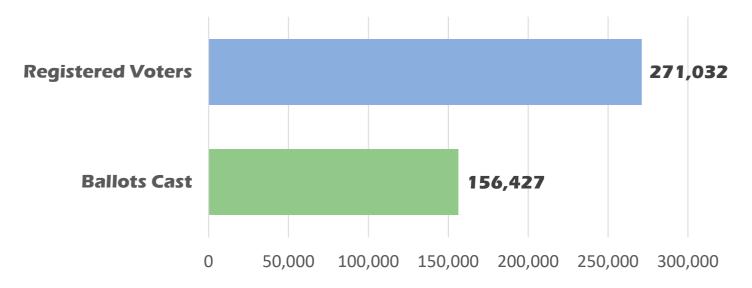
BY THE NUMBERS REPORT



CONTENTS

REGISTERED VOTERS	4
REGISTERED VOTERS BY PARTY	4
REGISTERED VOTERS BY AGE AND PARTY	5
VOTER TURNOUT	5
VOTER TURNOUT BY PARTY	6
VOTER TURNOUT BY AGE AND PARTY	6
FIRST-TIME VOTERS	7
FIRST-TIME VOTER TURNOUT BY AGE GROUP	7
VOTING METHODS	8
VOTE BY MAIL REQUESTS AND RETURNS	
VOTE BY MAIL SECURE BALLOT INTAKE STATION RETURNS	10
VOTE BY MAIL ACCEPTANCE	10
TURNAROUND FOR VOTE BY MAIL RETURNS	11
BALLOTTRAX USERS	11
EARLY VOTING TURNOUT BY LOCATION	12
EARLY VOTING DAILY TURNOUT OVERALL	12
EARLY VOTING TURNOUT COMPARISON	13
ELECTION DAY TURNOUT BY HOUR	14
SOCIAL MEDIA ANALYTICS	15
WEBSITE ANALYTICS	15

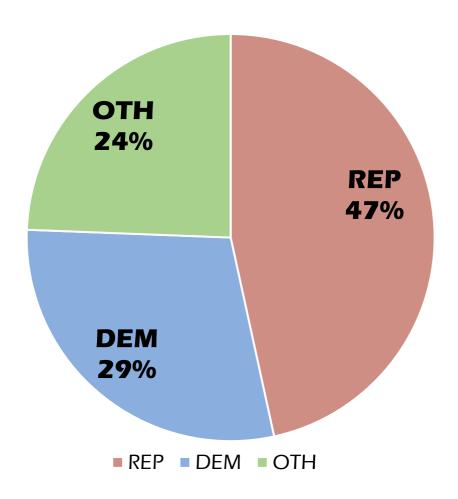
REGISTERED VOTERS



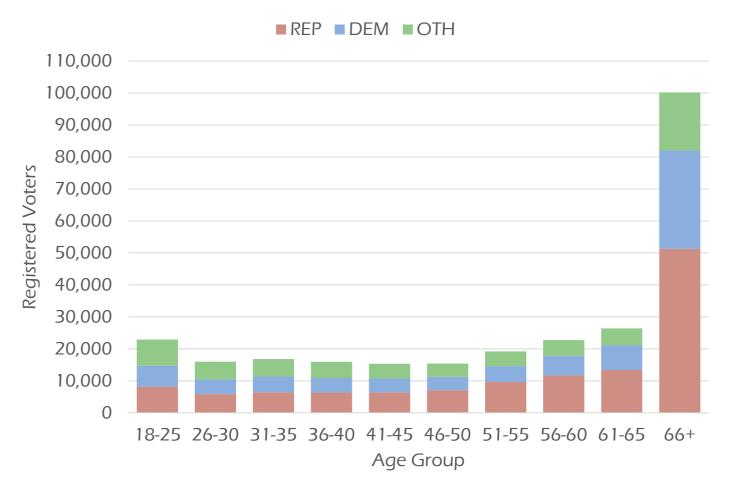
Voter Turnout: 57.72%

REGISTERED VOTERS BY PARTY

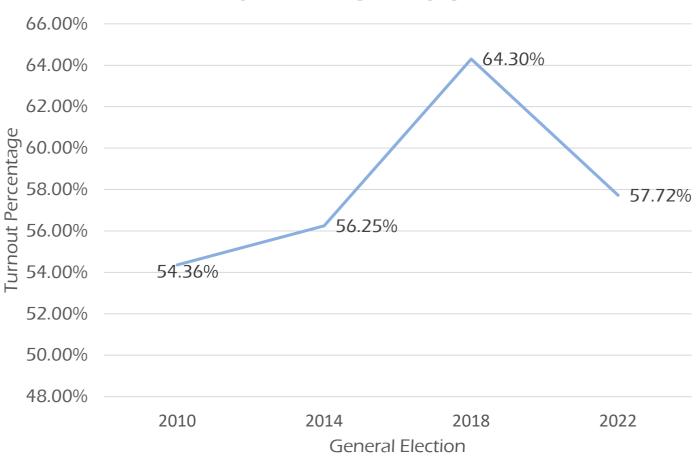
Data Reflects Proportion of Total Registered Voters: 271,032



REGISTERED VOTERS BY AGE AND PARTY

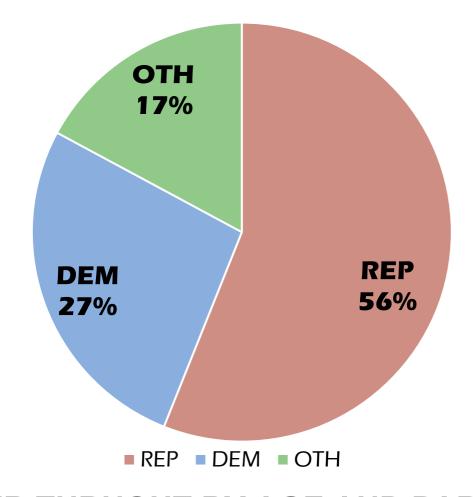


VOTER TURNOUT

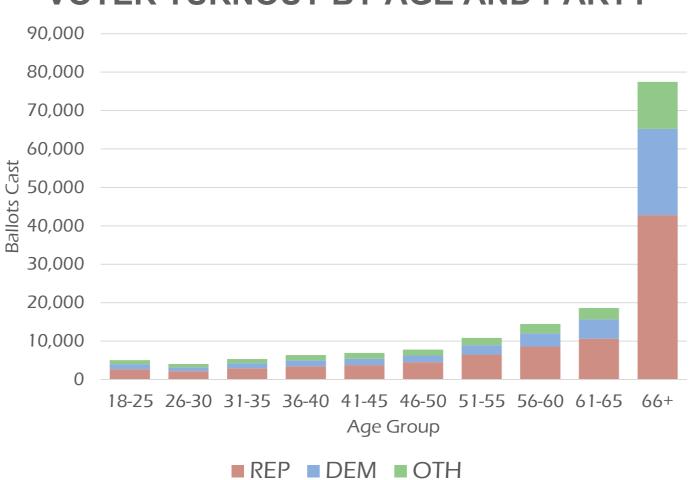


VOTER TURNOUT BY PARTY

Data Reflects Proportion of Total Ballots Cast: 156,427



VOTER TURNOUT BY AGE AND PARTY

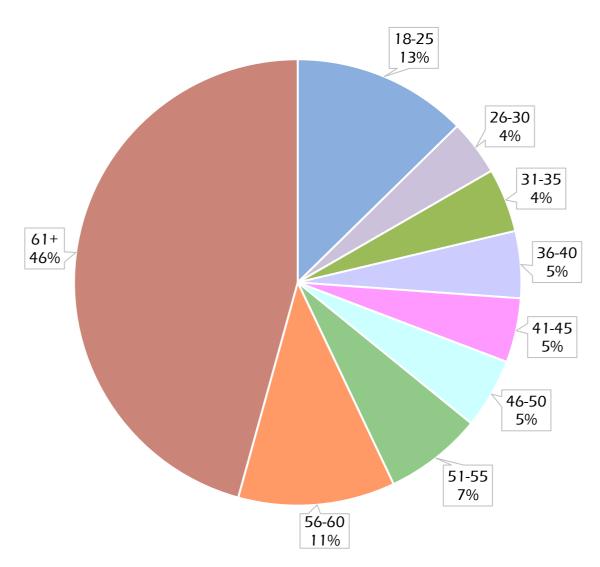


FIRST-TIME VOTERS*

10,219

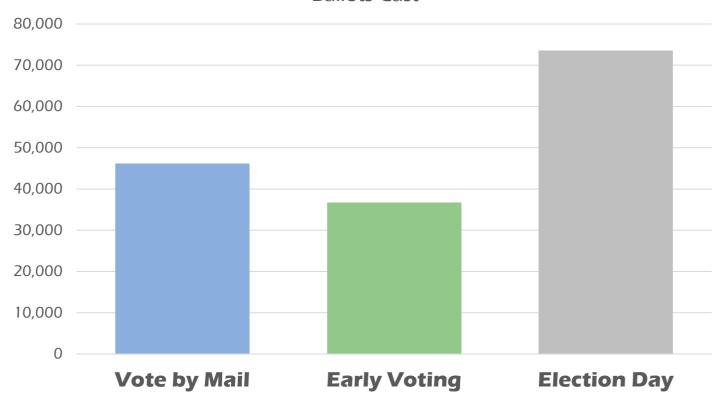
*Total includes number of voters who voted for their first time or have not voted within the past 20 elections.

FIRST-TIME VOTER TURNOUT BY AGE GROUP

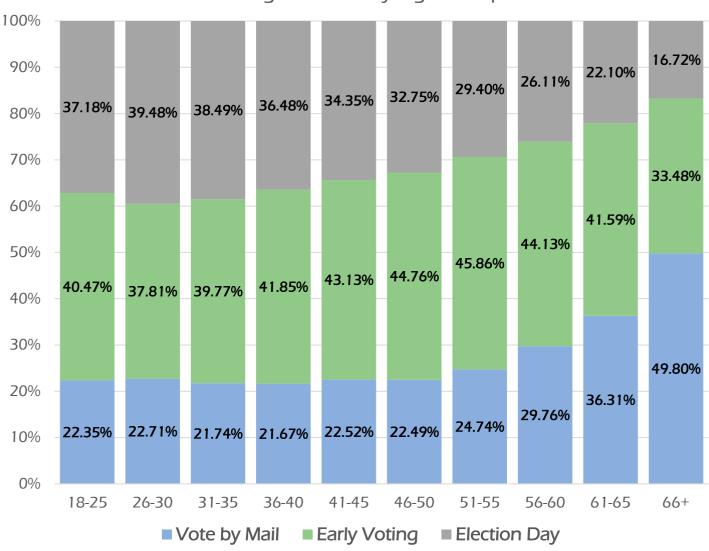


VOTING METHODS

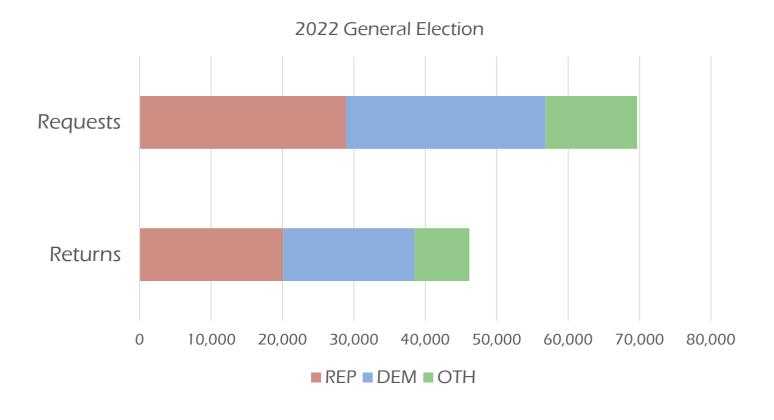
Ballots Cast

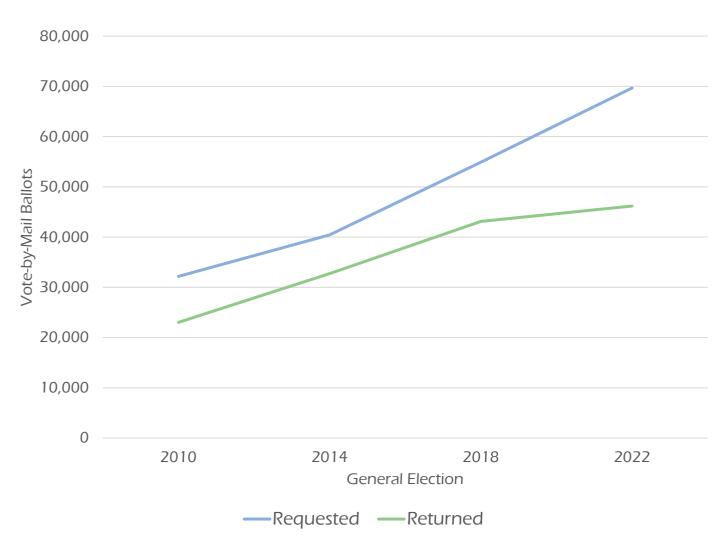


Voting Methods by Age Group



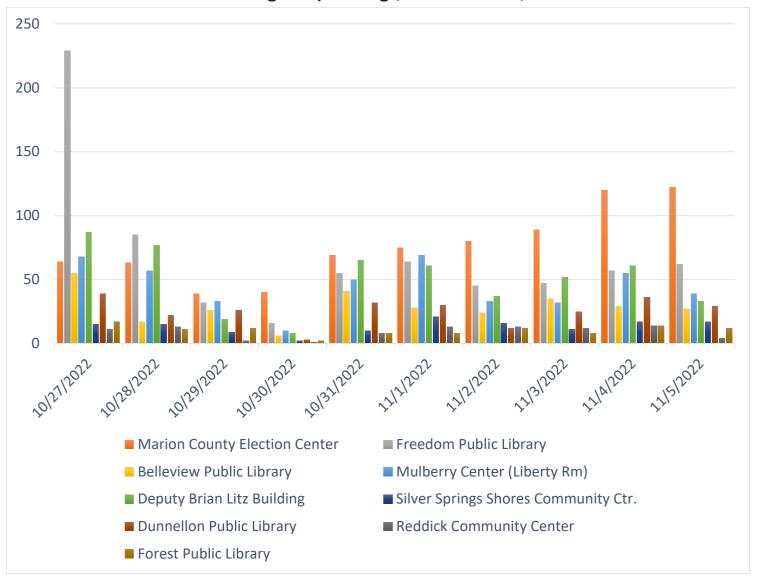
VOTE BY MAIL REQUESTS AND RETURNS



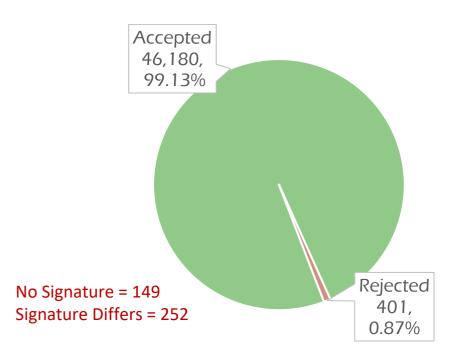


VOTE BY MAIL SECURE BALLOT INTAKE STATION RETURNS

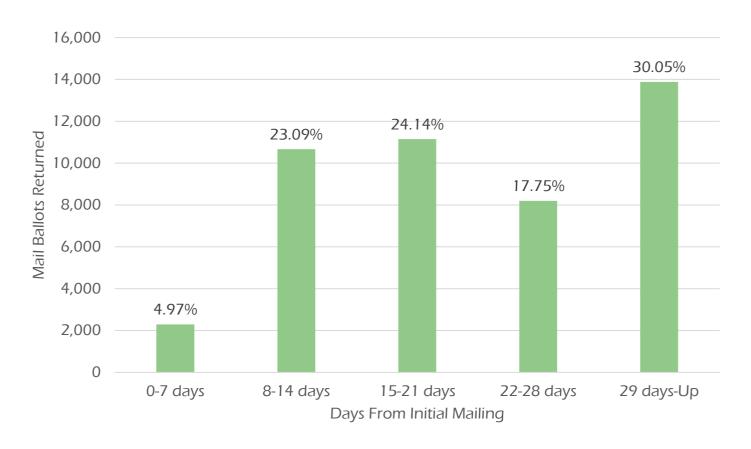
During Early Voting (10/27 – 11/5)



VOTE BY MAIL ACCEPTANCE

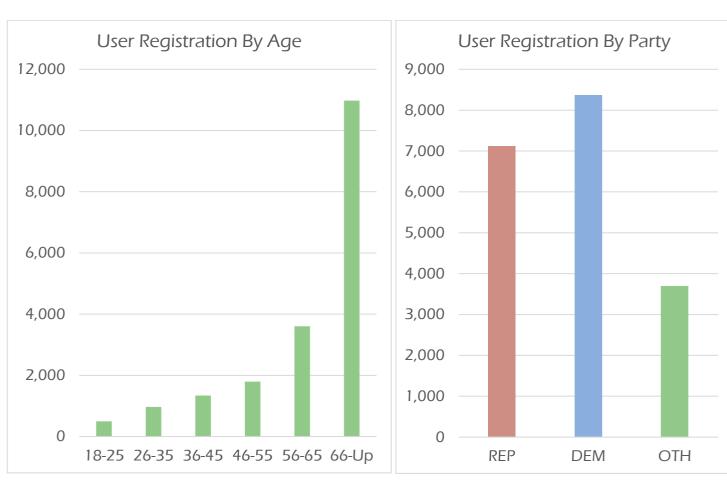


TURNAROUND FOR VOTE BY MAIL RETURNS

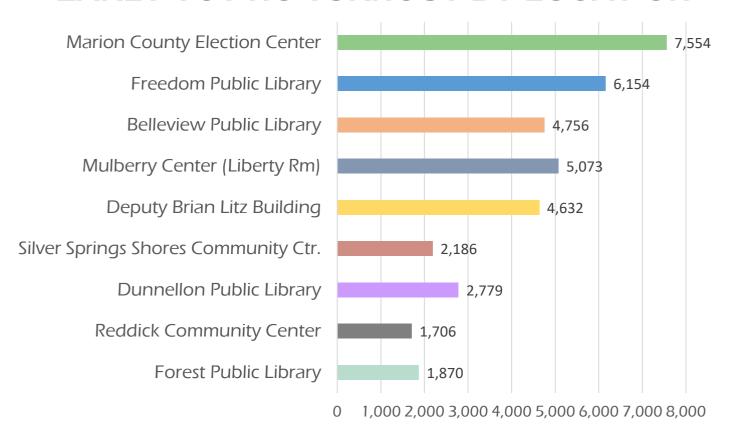


BALLOTTRAX USERS (19,188)

Mail Ballot Tracking and Alert System



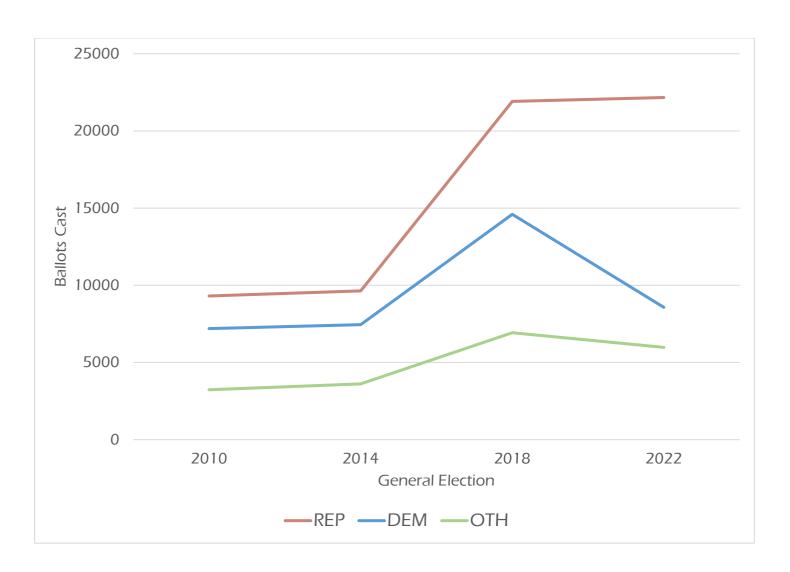
EARLY VOTING TURNOUT BY LOCATION



EARLY VOTING DAILY TURNOUT OVERALL



EARLY VOTING TURNOUT COMPARISON





9 SITES



10 DAYS



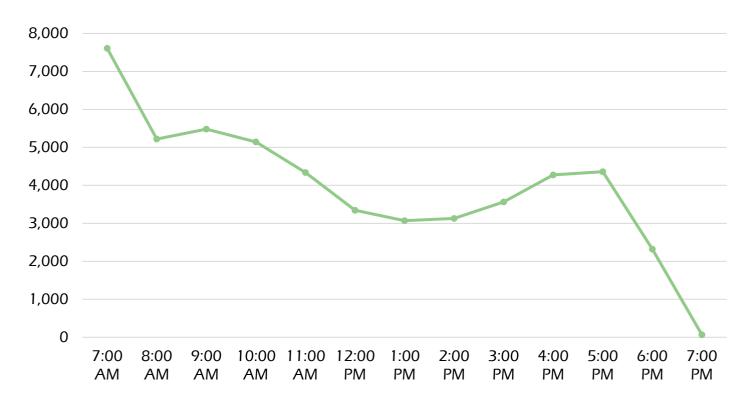
100 HOURS





243 ELECTION WORKERS

ELECTION DAY TURNOUT BY HOUR



ELECTION DAY WORKFORCE

645

ELECTION WORKERS

16

FULL TIME STAFF





BUSIEST ELECTION DAY PRECINCT

3240 Spruce Creek Community Center VOTER CHECK-INS: 1907



HIGHEST ELECTION DAY TURNOUT

4030 Spruce Creek Preserve REGISTERED VOTERS: 964 VOTER CHECK-INS: 507





MOST VOTE BY MAIL/EARLY VOTING RETURNS

3050 Mulberry Center REGISTERED VOTERS: 7,771 BALLOTS CAST: 5,252 TURNOUT: 68%



HIGHEST TURNOUT OVERALL

4152 - OTOW Master the Possibilities REGISTERED VOTERS: 942

BALLOTS CAST: 835 TURNOUT: 88.64%

ELECTIONS OFFICE CALL CENTER

11/08/2022



TOTAL CALL DURATION

61:31:47

AVERAGE CALL DURATION

0:02:26

TOTAL CALLS

1.515

SOCIAL MEDIA ANALYTICS

SEPT. 1 - NOV. 30, 2022

facebook

29
posts

63
new fans

58k impressions

twitter >

30 tweets

6
new followers

5k impressions Instagram

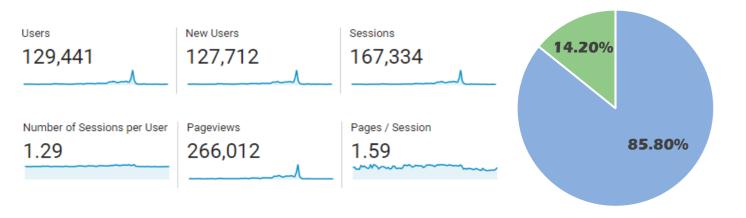
27 posts

28
new followers

2.8k impressions

WEBSITE ANALYTICS

SEPT. 1 - NOV. 30, 2022



New VisitorReturning Visitor



Marion County Election Center 981 NE 16th Street, Ocala PO Box 289, Ocala, FL 34478-0289 352.620.3290 • www.VoteMarion.Gov







Published by the Marion County Election Center 4/2023